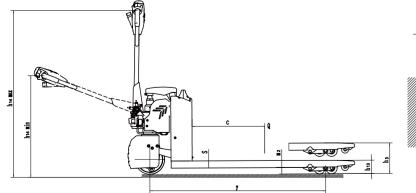
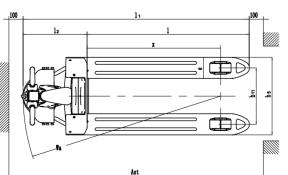
### JH Series Electric Pallet Truck Specification

	1.1	Manufacturer			HANGCHA GROUP CO.,LTD.							
Characteristics	1.2	Model			CBD15-JH			CBD18-JH			CBD20-JH	
	1.3	Power		Electric		Electric		Electric				
	1.4	Operator type		F	Pedestrian		Pedestrian		Pedestrian			
	1.5	Load capacity / Rated load	Q (t)	1.5		1.8		2.0				
	1.6	Load centre distance	c (mm)	600		600		600				
	1.7	Load distance, centre of drive axle to fork	x (mm)	944		944		944				
	1.8	Wheelbase	y (mm)	1243		1243		1243				
Weights	2.1	Service weight without battery	kg	137			137			146		
Wheels, Tyres	3.1	Wheels type		PU			PU			PU		
	3.2	Drive wheel size	Φ×w(mm)	Φ210×70		Φ210×70			Φ210×70			
	3.3	Fork wheels size	Φ×w(mm)	Ф80×60			Ф80×60			Ф80×60		
	3.4	Wheels, number front/rear (x = driven)		1x/4			1x/4			1x/4		
	3.5	Tread, rear	b11 (mm)	400/535			400/535			400/535		
Dimensions	4.1	Lift height	h3 (mm)	200		200		200				
	4.2	Height of tiller in drive position min. / max	h14 (mm)	740/1160		740/1160		740/1160				
	4.3	Lowered height	h13 (mm)	85		85		85				
	4.4	Overall length	l1 (mm)	1603		1603		1603				
	4.5	Length to face of forks	lz (mm)	453		453		453				
	4.6	Overall width	b1/ b2 (mm)	550/685		550/685		550/685				
	4.7	Fork dimensions	s/e/l (mm)	50/150/1150		50/150/1150		50/150/1150				
	4.8	Width across forks	b5 (mm)	550/685		550/685		550/685				
	4.9	Ground clearance, centre of wheelbase	m2 (mm)	35		35		35				
	4.10	Aisle width for pallet 1000 x 1200 crossways	Ast (mm)	1804		1804		1804				
	4.11	Aisle width for pallet 800 x 1200 lengthways	Ast (mm)	1854		1854		1854				
	4.12	Min.turning radius	Wa (mm)	1398		1398		1398				
Perfor- mance	5.1	Travel speed, laden/unladen	(km/h)	4.2/4.5		4.2/4.5		4.2/4.5				
	5.2	Lifting speed, laden/unladen	m/s	0.03/0.041		0.03/0.041		0.039/0.065				
	5.3	Gradeability, laden/ unladen	(%)	5/10		5/10			5/10			
	5.4	Service brake		Electromagnetic		Electromagnetic		Electromagnetic				
Drive	6.1	Drive motor rating S2 60min	(kW)	0.75		0.75		1.0				
	6.2	Lift motor rating at S3 15%	(kW)	0.8		0.8			0.8			
	6.3	Battery according to DIN 43531/35/36 A,B,C,no		no		no		no				
	6.4	Battery voltage/rated capacity	(V/Ah)	24/20	24/30	24/40	24/20	24/30	24/40	48/15	48/20	
	6.5	Battery weight (± 5%)	(kg)	5.5	7	8.2	5.5	7	8.2	7	8.2	
Others	7.1	Type of drive control		DC			DC			DC		
	7.2	Sound level at driver's ear	(dB(A))	≤70			≤70			≤70		
	7.3	Steering type		Mechanical steering			Mechanical steering			Mechanical steering		







Hangcha Europe GmbH

Mariechen-Graulich-Straße 12a, 65439 Flörsheim am Main, Germany

Tel: 0049-61453769188 E-mail: admin@hangchaeurope.com

Mob: 0049-16096548808 (Thomas Dittrich) E-mail: thomas.dittrich@hangchaeurope.com Zip Code Area (1,2,3,4,5,6,7)

Mob: 0049-1605272481 (Jens Aßmuth) E-mail: jens.assmuth@hangchaeurope.com Zip Code Area (0,8,9)

www.hangchaeurope.com

## JH Series Electric Pallet Truck

with capacities of 1,500 to 2,000kg

HANGCHA

Li-ION



IS014001:2015 IS09001:2015

Follow us on

Facebook

Download "Hangcha Follow us on YouTube Forklift" App E

o the European Safety

 ${\sf HANGCHA}$  GROUP CO., LTD. reserves the right to make any changes without notice concerning colors, equipment, or specifications detailed in this brochure, or to discontinue individual models. The colors of trucks, delivered may differ slightly from those in brochures.

The World of Hangcha



Follow us on

Instagram











# **JH Series Electric Pallet Truck**

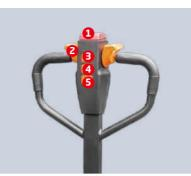
## Introduction

- / The truck is simple and dexterous, with small turning radius and small weight. It is suitable for ultra-narrow channel operation.
- / The truck has compact and reliable structure. The oil pipeline and line are wrapped in the truck body which is safe and beautiful and convenient for user maintenance.
- / The truck adopts integrated handle design integrating key switch and electric meter which is simple and comfortable for operation.
- / Hand-held lithium battery makes battery changing easier and more convenient.
- / Standard configuration of emergency stop switch and emergency reverse device ensure truck safety.
- / The truck is assembled with power-off braking function. The truck is braked as soon as the handle is loosened or pressed to the bottom.
- / Electromagnetic braking and motor braking are used to ensure the safety of driving.

#### Options

- / Auxiliary wheels
- / Rema handle with pin code
- / Chargers 48V/15Ah, 48V/10Ah (for 2.0t)
- / In and out of the double-sided pallet rack
- / Electric lowering
- / Single front wheel
- / Manual release

SMOOTH CONTROLLED OPERATION



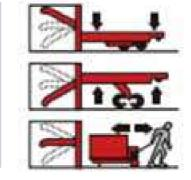


#### **Multi-function Ergonomic** Handle (Optional)

- **1.** Emergency reverse button
- **2.** Forward/reverse butterfly switch
- **3.** Lifting
- **4.** Lowering 5. Horn button



(210mm)Large diameter drive wheel, improve the vehicle's trafficability and smoothness



**Multi-function Handle** 



**1.** Slow button **2.** Battery discharge indicator **3.** Smart pin code access (Optional) **4.** Lowering





Light weight of the battery(max. 8.2kg) and the easiest way of fast battery replacement allows even a female operator to double the working time within seconds.



(Optional) Electric lifting/lowering



Electric lifting/ Manual lowering



The special fixed structure is used to raise the battery to prevent collision



Waterproof performance up to IP54



(Optional) Manual release, can avoid the use of power consumption or circuit failure, the vehicle can not move into paralysis